Effects of age on some physical properties of oil palm fruitlets

T. Afolabi Morakinyo^{1*}, A. Isaac Bamgboye²

(1. Department of Food Science and Technology, Obafemi Awolowo University, Ile-Ife, Nigeria;
 2. Department of Agricultural and Environmental Engineering, University of Ibadan, Ibadan, Nigeria)

Abstract: The effect of age on some physical properties of Dura and Tenera cultivars of oil palm fruitlets were investigated. Fresh fruit bunches of Tenera and Dura were obtained from three different oil palm plantations at different age of cultivations such as 20, 30 and 50 years. Physical properties of their fruitlets were measured at different moisture contents using American Society of Agricultural Engineers (ASAE) standard. As the age increased from 20 to 50 years, mass of Tenera fruitlets increased from 7.25 to 14.89 g, while Dura fruitlets increased from 3.71 to 11.56 g. The sphericity of Dura cultivars increased from 80% to 87%, while that of Tenera fruitlets decreased from 81% to 64%. However, true densities of Dura and Tenera cultivars increased from 978.56 to 1180.32 kg/m³ and 973.04 to 1160.14 kg/m3 respectively, while bulk densities increased from 720.50 to 882.25 kg/m3 and 680.41 to 865.92 kg/m3 respectively. The effect of age on mass, axial dimension, coefficient of static friction, true and bulk densities for Dura and Tenera cultivars fruitlets were significantly different (p<0.05) within and in-between cultivars except angle of repose and sphericity of Dura cultivar.

Keywords: Oil palm fruitlets, physical properties, Dura and Tenera cultivars, age of cultivation

Citation: Morakinyo, T. A., and A. I. Bamgboye. 2015. Effects of age on some physical properties of oil palm fruitlets. Agric Eng Int: CIGR Journal, 17(3): 342-352.

1 Introduction

There are fossil, historical and linguistic evidences that oil palm tree (*Elaeis guineensis Jacq*) originated from the tropical rain forests of West Africa (Hartley, 1988; Danyo Gilbert, 2013), and later became domesticated as a cultivated crop across Africa, Asia and America. In Nigeria, three oil palm trees cultivars are cultivated, namely *Dura*, *Tenera and Pisifera*, but most prominent and commercial are two cultivars earlier mentioned above. The *Dura* palm fruitlets cultivar has a thick shell (endocarp) separating the mesocarp (pulp) from the kernel. Its kernel tends to be large, occupying 7% - 20% fruit weight. However, *Tenera* palm fruitlets cultivar has a thin shell (endocarp) in-between mesocarp and kernel. Its kernel is relatively small, comprising 3% - 15% fruit weight, with palm oil content ranges

from 24% - 32%. *Pisifera* has no shell and is very frequently female sterile, which cannot enhance commercial planting (Owolarafe et al., 2007a). In Malaysia, new breed of *Tenera* has mesocarp between 80% and 90%, shell about 6%-9% and kernel about 5% (Hai, 2002; Owolarafe, et al., 2007a). The bunch weight varies from 3 kg to about 100 kg, according to age and ecological condition (Hafiz and Shariff, 2011). Naturally, as the oil palm trees of any cultivar increases in age of cultivation, the axial dimension and mass of fresh fruit bunches (FFB) increases, which influences its fruitlets physical properties (Hafiz and Shariff, 2011).

Palm oil, the principal product of the crop, has a great number of uses. About 80% of production is consumed as human food; the remaining is utilized in livestock feed formulation and as industrial raw material (Owolarafe et al., 2007b). Palm oil is the main cooking oil in most countries; and it is a good source of energy, carotenoids (pro-vitamin A) and tocopherol or vitamin E (Owolarafe and Arumughan, 2007). Palm oil has wider

Received date:2015-04-18Accepted date:2015-06-04*Corresponding author:T. Afolabi Morakinyo, Department ofFood Science and Technology,Obafemi Awolowo University,Ile-Ife, Nigeria.Email:tmorakinyo@oauife.edu.ng.

industrial applications for the manufacturing of confectionaries, paints, cosmetics, soap and detergents. There are nine kilocalories in each gram of all edible oils when it is metabolized, higher than that of carbohydrate which has four kilocalories (FAO, 2007). It also contains a range of fat-soluble vitamins (A, D, E, and K) and essential fatty acids, both of which are necessary for the healthy functioning of the body (O'Brien, 2008; Akinoso and Raji, 2011).

Previous researchers have reported that physical properties of crops are essential parameters in utilization, development of processing methods, and design of equipment (Ogunsina et al., 2008). Akinoso et al., (2009) also established that adequate knowledge on properties include rheological, thermal, optical, electrical, physical and mechanical properties of crop are highly essential for machine design parameters selection and improvement of processing technology that will enhance oil yield and quality. Owolarafe et al. (2007a) reported the physical and mechanical properties of aforementioned prominent palm fruit cultivars as imperatives indices for designing of oil palm processing machines. Likewise physical properties of fruit, nut, and kernel of oil palm were investigated at three levels of moisture content (5%, 8% and11% w.b.) and at sterilization temperature of 40°C, 60°C and 80°C (Akinoso and Raji, 2011). It was reported that moisture content and temperature influences their physical and mechanical properties. Hafiz and Shariff (2011) investigated physical and optical characteristics of Dura and Tenera cultivars and reported that, there is a correlation between weights and linear dimensions of both cultivars fruitlets. The influence of age on weight and axial dimensions of fruitlets of oil palm trees are yet to be reported by any previous researchers. The variability in physical properties within and in-between Dura and Tenera fruitlets cultivars was investigated in this work. This factor should be considered while selecting design parameters for oil palm processing

machines, most especially screw-press to reduce palm nut breakages during palm oil extraction operation. Hence the main objective of this study was to investigate the effect of age increase on some physical properties of *Dura* and *Tenera* cultivars between the ages of 20 to 50 years of cultivation.

2 Materials and methods

Fresh fruit bunches of both cultivars (Tenera and Dura) were obtained from three different oil palm plantations, namely: Agbongbo village via Obafemi Awolowo University Research and Training Farm, Ile-Ife, Osun state, Elere Adubi Oil Palm Mill, Itori, Ogun State and University of Ibadan Teaching and Research Farm, Ibadan, Oyo State for various ages: 20, 30 and 50 years in Nigeria respectively. Fresh fruit bunches (FFB) obtained were mulched for four days after harvesting, followed by stripping, screening and washing of fruitlets to remove dirt, stones and other From the population of extraneous materials. individual age group for both cultivars, 100 pieces of fruitlets were selected randomly to determine physical properties using standardized procedures.

2.1 Mass

Labeling was done to identify 100 pieces fruitlets of each cultivars (*Dura* and *Tenera*) on age grouping basis (20, 30 and 50 years) prior to weighing. The corresponding mass of each cultivar fruitlets, according to their age group in hundred replicates was determined using electronic digital weighing balance, model: Scout Pro SPU 401.

2.2 Moisture Content

The initial moisture contents (wet-basis) were determined using a standard method reported by Mohsenin, 1986. The initial weight W_1 of labeled fruitlets of 100 pieces from each cultivar in three age groups 20, 30 and 50 years in Nigeria, were measured using electronic digital weighing balance, model: Scout Pro SPU 401 having the least count of 0.1 g. Hence they were subjected to bone drying using electric oven

for about six hours at 105° C until the dried weight become constant as W₂. The moisture contents were determined using Equation 1.

Moisture Content (w.b) =
$$\frac{W_1 - W_2}{W_1} \times 100\%$$
 (1)

2.2 Size and sphericity

The three axial dimensions (major, intermediate and minor diameters, which were denoted as: length, width and thickness respectively) were measured on hundred replicate samples of 20, 30 and 50 years of age on both cultivars using digital micrometer screw gauge, having accuracy level of 0.01 mm. The axial dimensions were taken as demonstrated in Figure 1. The geometrical mean diameter and sphericity of each fruit was calculated using equations 2 and 3 as reported by Moshsenin (1986), and Akinoso et al. (2011).




Figure 1 A typical fruitlets linear dimensions Key: L= length, B= breadth, T= thickness

Geometrical mean diameter $G_D = (L.B.T)^{1/3}$ Sphericity, $\Phi = \frac{(L.B.T)1/3}{L}$, (3)

Where, L = Longest intercept (length) in mm; B = Longest intercept normal to L, (Breadth) in mm; T = Longest intercept normal to L and B (Thickness) in mm.

2.3. The true density

The determination of density of an average fruit size using liquid displacement method was adopted as reported by ASAE (1998).

2.4. Bulk densities

The bulk density was determined by filling a plastic container of 450 cm³. The initial empty weight of this container was measured, and subsequently its volume was filled to the brim with fruitlets and re-weighed on a Sartorius 1600 electronic digital weighing balance to least count of 0.001 g. This was done in 10 replications using Equation 4 below, the bulk density (ρ b) was then calculated for each of the replication on both cultivars (*Dura* and *Tenera*). This procedure was reported by Owolarafe et al. (2007a).

Bulk Density (
$$\rho_b$$
) = $\frac{\text{weight of fruitlets (g)}}{\text{volume occupied (cmB)}}$ (4)

The true density of the palm fruit was determined by the solvent displacement technique (Dutta, et al., 1988; Owolarafe et al., 2007). The true density ρ_t was done in 10 replications, then calculated using equation 4.

2.5 Ratio density

The density ratio for each age and cultivars was estimated using mathematical expression as equation 5 given below:

$$Dr = \frac{\rho_t}{\rho_b} \times 100$$
 (5)

2.6 Porosity

The porosity of oil palm fruitlets adopted in this research work was determined using the mathematical expression reported by Mohsenin (1986) shown below as equation 6:

Porosity =
$$(\varepsilon_a)_{=1-\frac{\rho_b}{\rho_t}} \times 100$$
 (6)

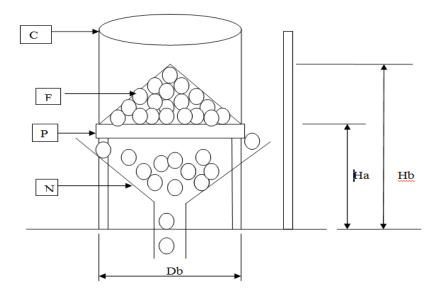
2.7 Angle of repose and coefficient of static friction on fruitlets and nuts

A cylindrical tin container with open ends of 150 mm diameter and vertical height of 200 mm rested on top of wooden table was filled with fruitlets as shown in Figure.2. The cylinder was gradually lifted upward until emptied to form a conical heap. The angle formed at the base of the heap with the corresponding horizontal plane was calculated using mathematical expression below as equation 7. This measurement was done in ten replicates for fruitlets of each cultivar.

Angle of Repose
$$(\phi r) = tan^{-1} \frac{2(H_{a-H_b})}{D_b}$$
 (7)

Where, H_{a} , H_{b} and D_{b} are the height of the cone, height and diameter of the cylinder respectively.

fruitlets and nuts of each cultivar was placed one after another to measure their corresponding coefficient of static friction. The tangent of angle ϕ at which the platform was inclined to the horizontal at that moment of



C – Cylinder, F- Palm Fruit, P- Plat-form, N- Funnel.

Figure 2 Apparatus for measuring angle of repose

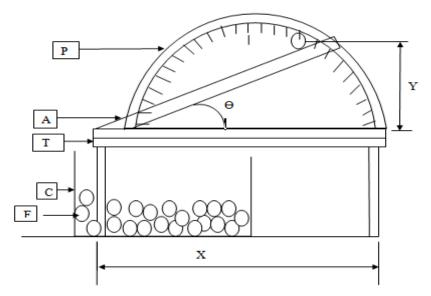


Figure 3 Apparatus arrangement for measuring coefficient of static friction P- Protractor, A- Inclined Plane Apparatus, T- Table, C- Collector, F-Fruit θ-Tangent of an angle to the horizontal

The coefficient of static friction (μ) was determined using the inclined plane method as is shown in Figure 3, described by Dutta et al. (1988). The platform was covered at the top with, mild-steel, stainless, and galvanized sheets intermittently while 10 pieces of sliding, indicated by the protractor was obtained as coefficient of static friction.

2.8 Statistical analysis

All experimental data obtained were analyzed using SAS,windows 9.00 (2002) software packages for the

	_	Table 1 Physical properties of <i>Dura</i> fruitlets						
	_	Age	Mass	Length	Width	Thickness	GMD	Sphericity
	-	Dura 20	3.71c±1.25	23.31c*±3.48	18.77c±2.08	14.65c±2.12	18.52c±2.05	0.80a±0.06
346	Septe	Dura 30	5.76b±1.24	26.57b±3.13	21.29b±2.19	17.35b±1.59	20.85b±1.59	0.79a±0.07
		Dura 50	11.60a±2.5	33.28a±3.43	33.28a±2.95	21.36a±2.11	26.32a±2.11	0.80a±0.07
	-	N=100						

 a,b,c Means of variables on the same column are significantly difference at p<0.05, except in sphericity.

Table 2 Physical properties of <i>Tenera</i> fruitlets						
Age	Mass	Length	Width	Thickness	GMD	Sphericity
Tenera 20	8.57b has beed ±1.81	30.66c*±3.64	24.00c ±2.70	20.21b±3.10	20.79b±2.63	0.81a±0.06
Tenera 30	8.41b±2.46	33.84b±4.93	24.77b±2.95	19.52b±2.89	24.97b±2.16	0.75b±0.09
Tenera 50	14.99a±30.3	42.32a±3.98	27.96a±2.54	23.70a±2.63	29.33a±2.10	0.70c ±0.05
NT 100						

N=100

 *a,b,c Means of variables on the same column are significantly different at p < 0.05

separation of means by subjecting them to analysis of variance Duncan's Multiple Range Test was employed for the separation of means, while the significant level was at level of p<0.05.

3 Results and discussion

3.1 Mass of the fruitlet

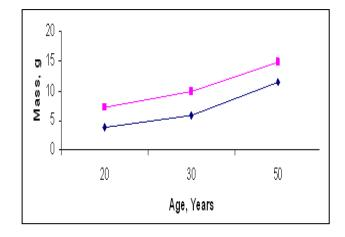
As shown in Figure 1, the mass of *Dura* cultivar fruitlets increased from 3.71 to 11.56 g, while the mass of *Tenera* cultivars increased from 7.25 to 14.89 g as the age increased from 20 to 50 years. The mean mass of *Tenera* was observed to be higher than that of *Dura* at any corresponding age.

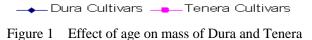
The mass of both *Dura* and *Tenera* cultivars fruitlets increased with age and *Tenera* cultivar fruitlets was observed to be higher than Dura cultivar fruitlets at any corresponding age. This is the major reason why *Tenera* cultivar fruitlets have more oil content than *Dura* cultivar fruitlets (Hafiz and Shariff, 2011). The results are similar to what was obtained by Owolarafe et al. (2007a) and Akinoso and Raji (2011), who reported that the mass of *Tenera* cultivar fruitlets was higher than that

3.2 Axial dimensions

From Figures 2 and 3 the mean axial dimension of fruitlets of *Dura* and *Tenera* cultivars at various moisture contents showed increase with age. In Figure 2, as the age of *Dura* cultivars increases from 20 to 50 years, length, width and thickness increased from 23.01 to 33.28, 18.78 to 25.96, and 14.64 to 21.37 mm, respectively. The same trend was observed with *Tenera* cultivars as shown in Figure 3. Empirically,

of Dura cultivar fruitlets. Hafiz and Shariff (2011) also reported the mean mass of oil palm FFB and fruitlets of three varieties (*PS1 (nigrescens), PS 1 (virescens) and PS 2*) as 20.45, 20.91 and 41.89 kg, 9.03, 11.04 and 11.24 g respectively. The analysis of variance showed that within each cultivar and in-between both cultivars, age of fruitlets had significant effect (p < 0.05) on their masses as shown in Tables 1 and 2 respectively.

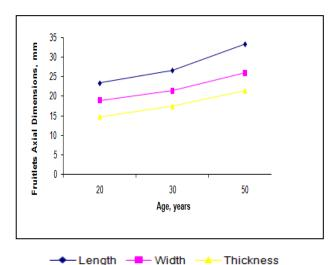


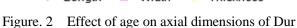


Tenera cultivar was of higher values in all axial dimensions than *Dura* cultivar when comparing Figures 2 with Figure 3. The variability in axial dimensions of both cultivars of fresh fruitlets of different ages was found to be close to the values reported by previous researchers. Owolarafe et al. (2007a) reported the means of length, width and thickness for *Dura* and *Tenera* cultivars without considering age as: 30.25, 19.95, 15.66 mm; 35.95, 20.15, 17.11 mm, respectively.

These axial dimensions correspond to 30 years of *Dura* and *Tenera* cultivars in Figures 2 and 3.

Oil palm fruitlets varieties (*PS 1(Nigrescens), PS 1(Virescens) and P2*) were reported to have axial dimensions (length, width and thickness) as follows: 34.57, 23.65 mm; 20.95, 38.00, 25.52 mm; and 22.86, 40.64, 27.12 mm, respectively (Hafiz and Shariff, 2011). The disparity in axial dimensions of the fruitlets confirmed differences in their morphology, associated with heterogeneous composition of their cell walls which varies in-between cultivars (Ogunsina, 2009). *Dura* and *Tenera* cultivar fruitlets for 20, 30 and 50 years of age has shown that axial dimensions is significantly different from each other at level of (p<0.05), within cultivar and in-between cultivars as is shown in Table 1 and





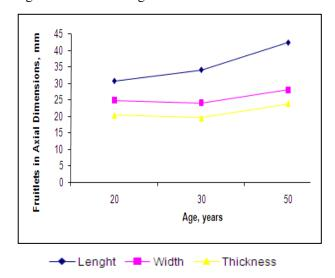


Figure 3 Effect of age on axial dimensions of Tenera

3.3 Sphericity of the fruitlet

In Figure 4, sphericities of fruitlets for Dura and Tenera cultivars were 80, 79; 80%, 81; and 75, 69% at 20, 30 and 50 years respectively. Dura fruitlets cultivar exhibited high tendency to become sphere and can easily roll on any smooth surface than Tenera fruitlet cultivar. These results followed the same trend with other previous researchers' reports. Owolarafe et al. (2007a) reported the mean sphericity of Dura and Tenera cultivars as 70.67% and 64.23%. Hafiz and Shariff (2011) reported sphericity of three varieties of oil palm FFB and fruitlets (PS1 (nigrescens), PS 1 (virescens) and PS 2) as: 80.6%, 84.8% and 76.9%, 74.6%, 75.7% and 81.4%, respectively. Furthermore, Akinoso and Raji (2011) reported sphericity of Dura and Tenera fruitlets cultivars in the range of 63.4%-80.9% and 52.9%-70.3%, respectively. It was observed that in both cultivars, sphericity values obtained were slightly higher than that of those values reported by other researchers. The age of the oil palm trees that was not considered by other researchers was found to influence the physical properties of fruitlets. In Figure 4, sphericity of both fruitlets cultivars were almost the same from age of 20 to 30 years, as age increased from 30 to 50 years, the sphericity of Dura fruitlets was hihger than that of Tenera fruitlets. The sphericity of both cultivars within each and in between cultivars were significantly different at $p \le 0.05$ as age increases from 20 to 50 years as is shown in Tables 1 and 2.

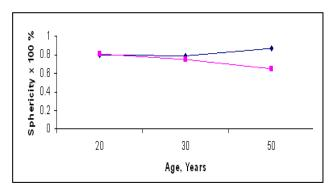


Figure 4 Effect of age on sphericity of Dura and Tenera

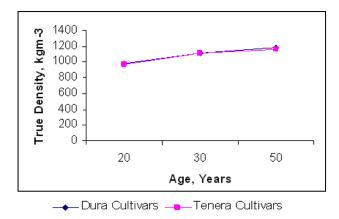
3.4 True Density

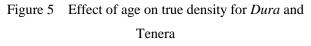
The result of the effect of age on true density of *Dura* and *Tenera* fruitlets cultivars is shown in Figure 5. The true density of *Dura* and *Tenera* fruitlets cultivars increased from 978.56 to 1180.32 kg/m³ and 973.04 to 1160.14 kg/m³, respectively as the age increases. The increase in value could be attributed to the volumetric expansion of fruit tissue walls as age increases which is synonymous to growth. The true density values for both cultivars were within the range obtained by Owolarafe et al. (2007a), Hafiz and Sheriff (2011) on the same cultivars. As shown in Table 3, as the age increases, there was no significant difference in the value of true densities within each cultivar. In

3.5 Bulk density

The result obtained for bulk density in respect to the

Figure 5, there was no disparity between both cultivars in values. However, in-between cultivars, their true densities were insignificantly different (p < 0.05) as age increased but there are significant different within the same cultivar as age increases (Table 3).





(p<0.05) within and in-between *Dura* and *Tenera* cultivars fruitlets as their age increases from 20 to 50

 Table 3
 Comparison of true density, bulk density and porosity for Dura and Tenera cultivars

			<u> </u>	
Code	Cultivars	True Density, kg/m ³	Bulk Density, kg/m ³	Porosity, %
1	Dura 20	978.56c ±46.28*	726.50c ±27.34	25.76c±2.90
2	Tenera 20	973.04c±41.80	680.41d±36.78	$30.05b\pm1.86$
3	Dura 30	$1106.50b \pm 31.87$	842.37b±32.50	24.48c ±2.58
4	Tenera 30	1115.46b±30.60	738.16c±41.83	33.82a±3.34
5	Dura 50	1180.32a±37.50	882.26a±25.47	25.24c ±2.54
6	Tenera 50	1160.14a±46.51	865.92ab±38.76	25.36c ±2.31
	ahad			

N=5 $*^{a,b,c,d}$ Means of variables on the same column are significantly difference at p<0.05

effect of age on Dura and Tenera cultivars fruitlets is shown in Figure 6. The result showed that as age increased from 20 to 50 years for *Dura* and *Tenera* cultivars fruitlets, their corresponding bulk density values increased from 720.50 to 882.25 kg/m³ and 680.41 to 865.92 kg/m³ respectively. Averagely, the bulk density of *Dura* cultivar fruitlets is higher than *Tenera* cultivar fruitlets; this may be attributed to higher axial dimension of *Tenera* cultivar fruitlets than *Dura* (Jain and Bal, 1997). Figure 6 shown that as age increased from 20 to 30 years, bulk densities of *Dura* were of higher values than *Tenera* cultivars fruitlets and both cultivars tending towards almost equal value as age increases to 50 years. There was significant difference years as is shown in Table 3.

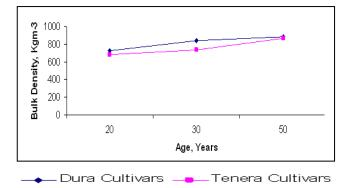


Figure 6 Effect of age on bulk density for Dura and

Tenera

3.6 Porosity

The porosity of Dura and Tenera cultivars fruitlets ranged from 25.76% to 25.24% and 30.05% to 25.36%, respectively as the age increases from 20 to 50 years (Figure 7). The porosity of Tenera was higher than The higher value of porosity exhibited in *Tenera* Dura. may be due to their higher value of sphericity and density ratio, which allows for a less compact arrangement of its fruitlets. This could be the main reason why the mean mass for the Tenera fruitlets is heavier than Dura cultivars. These porosities values compared favourably with other previous were researchers' report on palm oil fruitlets. Owolarafe et al. (2007a) reported that Dura cultivar fruitlets have porosity value of 40.67%, while Tenera cultivars were reported to be 38.55%.

Hafiz and Shariff (2011) also reported the porosities of three varieties of oil palm fruitlets (*PS1 (nigrescens), PS 1 (virescens) and PS 2*) as: 14.48%, 7.05% and 18.72% respectively. The disparities were due to age of palm tree which influences the physical properties of both bunches and fruitlets. In Table 4, the porosity of Dura 20 (25.76%), Tenera 20 (30.05%), Dura 30 (24.48%), Tenera 30 (33.82%) and Dura 50 (25.24%) are significantly different (p<0.05) from each other, while the porosity of Dura 20 (25.76%), Dura 30 (24.48%), Tenera 50 (18.98%) and Dura 50 (22.48%) are not significantly different from each other. As is shown in Table 3, porosity increased with age initially and later reduced with age in both cultivars.

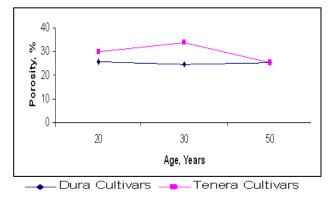
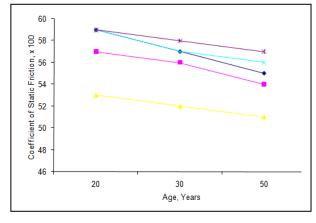


Figure 7 Effect of age on porosity of Dura and Tenera

3.7. Coefficient of static friction

The effect of age on coefficient of friction between five structural materials surfaces with Dura and Tenera cultivars fruitlets is shown in Figures 8 and 9. The coefficient of static friction for Dura cultivars fruitlets on plywood decreased from 0.59 to 0.55, 0.57 to 0.54; 0.53 to 0.51; 0.59 to 0.56 and 0.59 to 0.57 for aluminum, stainless steel, mild steel, and galvanized steel, respectively. The same variation was observed in Tenera cultivar fruitlets (Figure 8), but lower in values to Dura cultivars fruitlets on the same material. It was observed that as the age of Dura and Tenera cultivars fruitlets increased, the coefficient of static friction decreased. As shown in Table 5, there is significant difference in all structural material except galvanized sheet. Stainless steel has the lowest coefficient of static friction than any other materials, while values obtained for plywood, aluminum, mild steel and galvanized steel were very close.



--- Plywood --- Aluminium --- Stainless --- Galvanized steel --- Mild steel

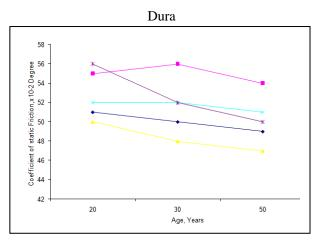


Figure 8 Effect of age on coefficient of static friction for

→ Plywood → Aluminium → Stainless → Galvanized steel → Mild steel Figure 9 Effect of age on coefficient of static friction for

Tenera

aluminum, mild-steel and galvanized steel material surfaces with *Dura* and Tenera cultivars fruitlets. In comparison, from Figures 10 and 11, a sudden increase in the angle of repose values of Dura cultivar fruitlets as

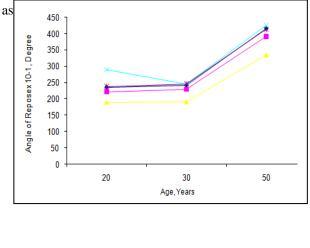
Code	Cultivars years	Plywood	Aluminium Sheet	Stainless steel	Mild steel plate	Galvanized steel sheet
1	Dura 20	0.59a±0.02	0.57a±0.02	0.53a±0.03	0.59a±0.03	0.59a±0.03
2	Tenera 20	0.51d±0.02	0.55c±0.03	0.50b±0.03	0.52c ±0.02	0.56a±0.05
3	Dura 30	0.57b±0.01	0.56b±0.01	0.52a±0.03	0.57b±0.03	0.58a±0.03
4	Tenera 30	0.50d ±0.02	0.56b±0.03	0.48c±0.04	0.52c ±0.04	0.52b±0.03
5	Dura 50	0.55c±0.02	0.54cd ±0.02	0.51b±0.02	0.56b±0.02	0.56a±0.03
6	Tenera 50	0.49e*±0.01	0.54d±0.03	0.47d±0.03	0.52c ±0.03	0.50b±0.03

 $N=20 *^{a,b,c,d,e}$. Means of variables on the same column are significantly difference at p<0.05.

3.8 Angle of repose

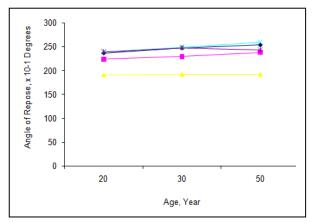
The results obtained on the effect of age on angle of repose between five structural materials surfaces with Dura and Tenera cultivars fruitlets (20, 30 and 50 years) at various moisture contents values were shown in Figure 10. The angle of repose between Dura cultivars of 20 to 50 years of age on plywood increases from 23.64 to 41.65° , on aluminum, it increases from 22.21 to 39.20° , on stainless steel, it increases from 18.94 to 33.58°, on mild steel, it increases from 28.95 to 42.58° and on galvanized steel, it increases from 23.82 to 41.42°, respectively. In Figure 11, it was also observed that the angle of repose between Tenera cultivars of 20 to 50 years of age on plywood increases from 23.75 to 25.50°, on aluminum, it increases from 19.20 to 19.68°, on stainless steel, it increases from 24.05 to 26.08°, on mild steel, it increase from 0.52 to 0.53° and on galvanized steel, it increases from 24.05 to 24.41°, respectively. As the age increased from 20 to 50 years, the angle of repose of both cultivars This may be due to higher fruitlets increased. proportionate of increase in length than any other axial dimensions, which enhances stability of the fruitlets.

The values of angle of repose obtained are very close to the values as previous researchers reported, on palm oil seed and grains as established by Mohsenin (1986). Owolarafe et al. (2007b) reported the same trend that the average values of angle of repose between plywood, age increased from 30 to 50 years was observed to be at a faster rate than Tenera cultivar fruitlets. Likewise, the angle of repose of stainless steel was lower than any other materials of construction in *Tenera* cultivars. However, other materials exhibited close values of negligible difference. However, there was not any significant difference within and in-between both cultivars of angle of repose on five structural materials









properties of fruitlets of Tenera and Dura cultivars in Nigeria.



References

Akinoso, R

Fig. 11: Effect of Angle of Repose for Tenera Cultivar

Akinoso, R., and A. O. Raji. 2011. Physical properties of fruit, nut and kernel of oil palm. *Journal of Institute of*

Table 6	Comparison of angle of repose of <i>Dura</i> an	d <i>Tenera</i> Cultivars fresh fruitlets

Code	Cultivars years	Plywood	Aluminium Sheet	Stainless steel	Mild steel plate	Galvanized steel sheet
1	Dura 20	23.64a±1.68	22.08a±1.09	18.83a±1,94	23.95b ±2.38	23.80a±2.33
2	Tenera 20	23.25a*±1.30	22.50a±1.44	19.03a±2,34	$24.05ab\pm2.24$	24.57a±2.31
3	Dura 30	24.99a±2.13	23.54a±2.05	19.89a±2.94	24.63ab±2,69	24.70a±2.82
4	Tenera 30	23.75a±1.78	22.76a±1.71	19.38a±2.69	24.95ab±2.55	24.90a±2.66
5	Dura 50	24.85a±1.29	23.13a±1.45	19.36a±2.35	25.55ab±2.36	24.90a±2.05
6	Tenera 50	25.50a±1.53	23.57a±1.67	19.41a±2.95	26.01a±2.65	24.40a±2.64

N=20 $*^{a,b}$ Means of variables on the same column are significantly difference at p<0.05.

4 Conclusions

The physical properties such as: mass, axial dimensions and gravimetric dimensions of Dura and Tenera cultivars increased as age of the fruitlets increased from 20 to 50 years of cultivation, except the porosity of Dura cultivars which exhibited decrease as age increased.

The sphericity of Dura cultivars remained constant with age increase, while that of Tenera cultivars decreased proportionally as age increased.

The coefficient of static friction between Dura and Tenera cultivars from 20 to 50 years of age decreased as age increased on plywood, aluminum, stainless steel, mild steel and galvanized steel, while the angle of repose values almost remained constant.

There were significant different (p<0.05) within and in-between some physical properties of both cultivars except sphericity in Dura cultivar as age increased. Also, there were significant different (p<0.05) on coefficient of static friction of both cultivars on five structural materials, but on angle of repose, it was insignificantly different as age of both cultivars increased from 20 to 50 years. Conclusively, the age of oil palm tree cultivation influenced some physical Agrophysics, Polish Academy of Sciences. www.international.agro physics.org, Institute of Agrophysics, 25: 85-88.

- Akinoso, R., A. O. Raji, and J. C. Igbeka. 2009. Effects of compressive stress, feeding rate and speed of rotation on palm kernel oil yield. *Journal of Food Engineering*, 93: 427-430.
- ASAE. 1998. Moisture Measurement Unground seeds S352.2. American Society of Agricultural Engineers, 2950 Niles Road, St. Joseph MI 49085-9659, Michigan, USA.
- Chua, K. J., and S. K. Chou. 2003. Low-cost drying methods for developing countries. *Trends in Food Science and Technology*,14(): 519-528.
- Gilbert, D.. 2013. Oil palm and palm oil industry in Ghana. A brief history, *International Research Journal of Plant Science*, 4(6): 158-167.
- Dutta, S. K., V. K. Nema, and R. K. Bhardwaj. 1988. Physical properties of grains. Journal of Agricultural Engineering Research, (39):259–268
- FAO. 2007. Corporate document repository small scale palm oil processing in Africa.
- Hai, T. C. 2002. The palm oil industry in Malaysia: from seed to frying pan. Selangor, Malaysis: 14 (2): 24-33.
- Hartley, C. W. S. 1988. The Oil Palm (*Elaeis guineensis* Jacq). Longman Scientific and Technical Publication. (Third Edition-Tropical Agriculture Series, 694-703pp.) John Wiley and Sons, NY,

Kushairi, A., N. Rajainadu, B. S. Jalani, and Z. A. Mohd Isa. 1999. PORIM Series 1-PORIM Elite oil palm planting materials. *Journal of Oil Palm Research*, PORIM TT(No.15).

352

- Marshall, J. D., J. R. Brooks, and K. Lajtha. 1994. Sources of variation in the stable isotopic composition of plants, InR. Michener and Lajtha, K (Eds). Stable isotopes in ecology and environmental science. Publishing, Melden, MA. pp. 22-60.
- Mijinyawa, Y. 2007. Farm transportation in developing countries. Aluelemhegbe Press, Ibadan,Nigeria.
- Mohd Hafiz, M. H., and M. S. Abdul Rashid. 2011. Oil palm physical and optical charateristics from two different planting materials. *Research Journal of Applied Sciences, Engineering and Technology*, 3(9): 953-962.
- Mohsenin, N. N. 1986. Physical properties of plant and animal materials. Gordon and Breach Press, New York, USA.
- Mohsenin, N. N. 1978. Physical properties of plant and animal materials. New York: Gordon and Breach Science Publishers.
- O'Brien R. D. 2008. Fats and Oils, Formulating and Processing for Applications.Technical Publ. Press,Lancaster,CA,USA.
- Ogunsina, B. S., O. A. Koya, and O. O. Adeosun. 2008. Deformation and fracture of dika nut under uni-axial compressive load. *Institute of Agrophysics*, 22: 249-253.
- Olayanju, T. M. A. 2002. Design fabrication and evaluation of a benniseed oil expeller. Ph.D. Thesis, Dept. Agric Eng., University of Ibadan, Ibadan, Nigeria.
- Omobuwajo, T. O., E. A. Akande, and L. A. Sanni. 1999. Selected physical, mechanical and aerodynamic properties of African breadfruit (Treculia africana) seeds. *Journal of Food Engineering*, (40): 241-244.

- Owolarafe, O. K., T. M. Olabige, and M. O. Faborode. 2007b. Macro-structural characterization of palm fruit at different processing conditions. *Journal of Food Engineering*, 79: 31-36.
- Owolarafe, O. K., and C. Arumughan. 2007. Technological capability of palm oil Mills comparison. Agricultural Engineering international. *The CIGRE Journal manuscript (MES 07003)* vol. IX
- Owolarafe, O. K., M. T. Olabige, and M. O. Faborode. 2007a. Physical and mechanical properties of two varieties of fresh oil palm fruit. *Journal of Food Engineering*, 78:1228-1232.
- Ruiz-Altisent, M., L. Ruiz-Garcia, G. P. Moreda, R. Lu, N. Hernandez-Sanchez, E.C. 2010. Correa, Sensors for product characterization and quality of specialty crops: A review. *Computer. Electrical. Agricultural*, 74(2): 176-194.
- Sahay, K. M., and K. K. Singh. 1994. Unit Operations of Agricultural Processing. 1st ed. Vikas Publishing House Pvt. Ltd., New Delhi, India,
- SAS. 2002. Statistical analytical software guide for personal computers. Release 9.1 SAS Institute inc. Cary NC 27531, USA.
- Sirisomboon, P., P. Kitchaiya, T. Pholpho, and W. Mahuttanyavanitch. 2007. Physical and mechanical properties of Jatropha curcas L. fruits, nuts and kernels. *Biosystem. Engineering*. 97: 201-207.
- Wratten, E. O., W. D. Poole, J. L. Chesness, S. Bat, and V. Ramarao. 1969. Physical and thermal properties of rough rice. *Transactions American Society of Agricultural Engineers*, 12(6): 801-807.